

WEEKLY

O1ST APRIL - O4TH APRIL 2025





01 Apr 2025-04 Apr 2025

DOMESTIC:

- HAL records Rs30,400cr revenue in FY25 despite LCA, ALH delivery delays
- HCL Tech launches US arm to serve public sector, education & defence needs
- NCC received orders totaling Rs57.73bn in March 2025
- EIL is awarded consultancy assignments worth Rs2450mn
- ITC acquires Century Pulp and Paper from ABREL
- JSW Energy installed generation capacity touches 10.9GW in FY25
- Coal India to hike price by Rs10 to Rs20 from 16th April, 2025
- Zomato lays off 600 customer support staff as AI takes over
- Indus Towers a key beneficiary of govt's move on Vi: Analysts
- Adani Group to raise USD4-5bn for Gujarat projects
- SC upholds Piramal Capital & Housing Finance's resolution plan for DHFL
- L&T Technology Services bags EUR50mn deal with European automaker
- Kernex awarded Rs851.4mn project for KAVACH system
- Raymond signs 6th JDA for Rs50bn project
- Hindalco unveils over USD5bn aluminium, copper expansion plan
- Amul brand's FY25 revenue rises 12% to Rs90,000cr; GCMMF turnover up 11% at Rs66,000cr
- RIL enters e-sports biz; signs JV with Denmark-based BLAST
- Kirloskar Oil Engines receives order for 6MW marine diesel engine
- PFC sanctions Rs3,517cr loan to East Rail Corridor Project in Chhattisgarh
- Dabur expects flat revenue growth in Q4; Marico estimates demand to be stable
- Shriram Finance targets crossing Rs3lk-cr in assets in FY26
- Godrej Enterprises aerospace unit signs pact with 3D printing player EOS
- Macrotech Developers alleges HoABL forged documents to use Lodha brand
- NCLAT approves Bharti Telecom's 2018 scheme for capital reduction
- RBI puts Bajaj Fin on notice over co-branded cards
- Bank of Baroda reports 12.8% loan growth in Q4
- Govt. will continue to intervene in fuel pricing: Reliance-BP fuel retail CEO
- BHEL-Hitachi to develop India's largest private power transmission project worth Rs12,000cr

ECONOMY:

- India's FY26 growth faces headwinds, but fundamentals stay strong
- India's GDP likely to dip 30-60bps in FY26 amid US tariffs, but opportunities ahead
- Near 10% boost takes GST kitty to Rs22lk-cr

INDUSTRY:

- Railways freight loading up just 1.7% in FY25
- Global oil market has a problem of plenty: ONGC CEO
- US flags barriers in India's financial sector amid global tariff war

01 Apr 2025-04 Apr 2025

INITIATING FUNDAMENTAL PICK:

Sangam India Ltd:

CMP-Rs437 | Target Price-Rs600 | Industry-Other Textile Products

COVERAGE NEWS:

HBL Engineering Ltd: The company has been awarded with 5 LOAs worth Rs7625.6mn from the Central Railway for provision of Kavach. The contract is expected to be completed within 18 months.

Mankind Pharma Ltd: The NCLT has approved the scheme of amalgamation of BSV Pharma Pvt. Ltd, step down subsidiary with Bharat Serums and Vaccines Ltd, material subsidiary of Mankind Pharma.

Sterlite Technologies Ltd: The company has successfully completed the demerger of its Global Services Business. The services business will transition from Sterlite Technologies (STL) to STL Networks under the brand name Invenia.

Sandhar Technologies Ltd: The company has indicated that Sandhar Ascast Private Limited, its WoS, has successfully acquired the high pressure and low pressure Aluminium die casting business of Sundaram-Clayton Ltd (SCL) (at its Hosur Plant), a prominent player in the sector for an all cash deal Rs1630mn.

Thermax Ltd: The company has entered into share purchase agreement with Infinite Uptime Inc., USA for sale of stake (for a consideration of approx. Rs100mn) in Covacsis Technologies Pvt. Ltd (Covacsis). Accordingly, Covacsis has ceased to be an associate company.

ICICI Bank Ltd: The Bank has executed a share purchase agreement with First Data Holding I (Netherlands) B.V., First Data (India) Pvt. Ltd (nominee of First Data Holding I, B.V.) and Fiserv Merchant Solutions Pvt. Ltd (formerly known as IMSPL), in relation to the sale of its entire shareholding of 19% in equity shares of IMSPL.

Nesco Ltd: The company has received the Intimation of Disapproval (IOD) from BMC for the development of Tower 2 (approx. 5.01 million sq.ft.) which will comprise of a state-of-the-art IT Park, integrated with a 4 and 5 star rated hotel located at Nesco Center, Mumbai. The construction of Tower 2 is expected to commence in Q3FY26 and will be funded via internal accruals.

Engineers India Ltd: The company has received consultancy assignments worth Rs2450mn from state-owned organizations for executing projects on a cost-plus basis in Maharashtra and West Bengal.

Alembic Pharmaceuticals Ltd: The company has received USFDA final approval for Pantoprazole Sodium for Injection, 40mg/vial (single-dose vial). According to IQVIA, the injection has an estimated market size of USD48mn for twelve months ending December 2024.

Gland Pharma Ltd: The company has received USFDA approval for Acetaminophen Injection, 10mg/mL (500mg/50mL and 1000mg/100mL) bags. According to IQVIA, the injection had US sales of approx. USD55mn for twelve months ending February 2025.

Shilpa Medicare Ltd: Shilpa Medicare's marketing partner, Amneal Pharmaceuticals has launched Boruzu (Bortezomib for injection3.5mg/1.4ml), a new ready-to-use oncology product. This is the 2nd NDA product launched in the US market from the novel injectable portfolio.

S H Kelkar and Co. Ltd: The company has indicated that New India Assurance Co. Ltd has approved an interim relief of Rs950mn on account of payment against the insurance claim (for Vashivali facility) with the final assessment of the claim still under process.

The Week That Went By:

The week was largely dominated by bearish sentiment as Nifty50 began the FY26 on a tepid note, compounding losses throughout the session. A brief rebound was observed on the second trading day, driven by strength in the Realty and FMCG sectors. However, the announcement of tariffs dampened market sentiment, causing the Index to start lower on the third day of trading. While buying interest from lower levels helped limit the losses, the real pressure came on the last trading day, where persistent selling led to a broad-based decline. The Index closed the week at 22,904.45, marking a loss of 614.90 points. Among the sectors, Media, FMCG, and PSU Banking managed to post gains, while the IT and Metal sectors faced significant losses. The Broader market was also impacted by the selling pressure, with Midcaps and Smallcaps falling by 1.99% and 2.61%, respectively.

Nifty50=22,904.45

BSE Sensex30=75,364.69

Nifty Midcap 100=50,645.95

Nifty Smallcap100=15,675.95

01 Apr 2025-04 Apr 2025

NIFTY (WEEKLY)



BANK NIFTY (WEEKLY)



MARKET OUTLOOK

The market has been adversely affected by Trump's tariff policies, causing **Nifty50** to form a bearish candle on the weekly chart, and in the case of a trend continuation, the Index is likely to slide to 22,600. On the flip side, the daily chart suggests that the Index may be developing the right shoulder of an Inverted Head and Shoulders pattern, which could signal a potential reversal if it closes firmly above 23,800. The immediate resistance and support levels for Nifty50 are placed at 23,150 and 22,780, respectively. Meanwhile, **BankNifty** has shown resilience by remaining within the range of 50,900-51,880. Among sectors, **IT** has broken down from its long-term trendline support with a strong bearish candle, indicating a shift towards negative trend, although a bounce could be expected due to the oversold condition in the sector. The **Metal sector** is also in an oversold condition and is forming a potential Inverted Head and Shoulders pattern, hinting at a possible trend reversal. For the **Pharma sector**, the focus remains on tariffs ahead. The **PSU Banking segment**, marked by a shooting star candlestick pattern, suggests continuation of corrective moves. Given the ongoing volatility from tariff repercussions, the market may experience heightened fluctuations, especially with quarterly earnings set to begin next week.



01 Apr 2025-04 Apr 2025

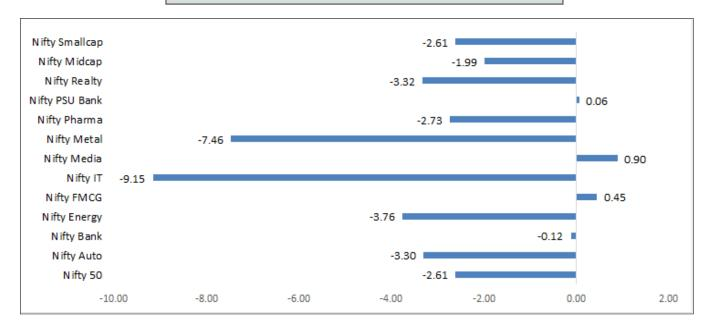
NIFTY 50 COMPONENTS (WEEKLY PERFORMANCE)

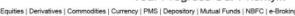
Adani Enterprises	0.85%
Adani Ports	(2.41%)
Apollo Hospital	1.83%
Asian Paints	1.13%
Axis Bank	(0.99%)
Bajaj Auto	(2.04%)
Bajaj Finance	(4.52%)
Bajaj Finserv	(2.13%)
BEL	(6.91%)
Bharti Airtel	0.76%
Cipla	(1.69%)
Coal India	(2.97%)
Dr. Reddy's Labs	(2.71%)
Eicher Motors	(1.96%)
Grasim	0.70%
HCL Tech	(10.31%)
HDFC Bank	(0.48%)
HDFC Life	0.28%

Hero Motocorp	(1.57%)
Hindalco	(12.02%)
HUL	(0.64%)
ICICI Bank	(0.96%)
IndusInd Bank	5.49%
INFY	(7.20%)
ITC	(0.23%)
JioFin	(1.97%)
JSW Steel	(4.87%)
Kotak Bank	(1.93%)
LT	(6.57%)
M&M	(2.25%)
Maruti	(0.07%)
Nestle India	0.51%
NTPC	(2.00%)
ONGC	(8.28%)

PowerGrid	1.34%
Reliance	(5.35%)
SBI Life	(2.45%)
SBIN	(0.29%)
ShriRam Finance	(0.54%)
Sun Pharma	(1.67%)
Tata Consumer	8.59%
Tata Motors	(8.64%)
Tata Steel	(8.64%)
TCS	(8.30%)
Tech Mahindra	(6.57%)
TITAN	0.52%
Trent	4.93%
Ultratech	0.16%
Wipro	(5.92%)
Zomato	4.60%

SECTORAL PERFORMANCE





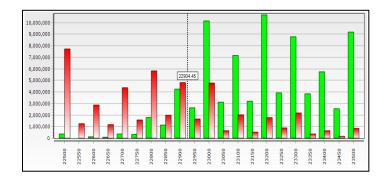


01 Apr 2025-04 Apr 2025

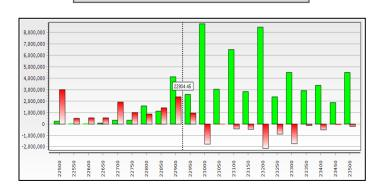
Weekly Derivative:

After the turbulence caused by the tariff war, Indian equities experienced a sharp sell-off, dragging the Index below the 23,000 mark and signaling a bearish sentiment across the board. Open Interest (OI) data suggests that the 23,000 strike serves as immediate resistance due to substantial call writing, while the 23,200 strike holds the highest Call OI. On the downside, the 22,800 strike has significant Put OI, acting as immediate support, whereas the 22,500 strike carries notable Open Interest, limiting further declines. Meanwhile, BankNifty remained resilient, with the 51,500 strike serving as a key support level. However, Open Interest build-up on 51,500 strike from both bulls and bears suggests uncertainty in the upcoming week. The 51,000 strike holds the highest Put OI, reinforcing support, while the 52,000 strike has the highest Call OI, acting as resistance.

Nifty OI Concentration Weekly

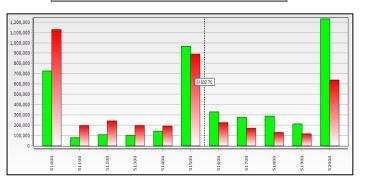


OI Change In Weekly



BANK NIFTY

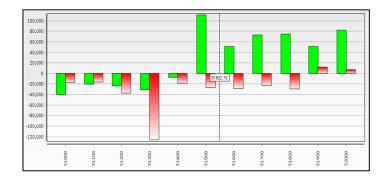
BankNifty OI Concentration Weekly



Top Long Build Up

Name	LTP	% change	OI	% OI
PNBHOUSING	951.90	1.13	1772550	14.24
RBLBANK	177.28	0.84	60000000	7.33
TORNTPHARM	3297.60	1.16	2375500	6.78
MARICO	681.75	2.96	24036000	6.08

OI Change In Weekly



Top Short Build Up

Name	LTP	% change	OI	% OI
PERSISTENT	4698.65	(2.34)	3485900	46.65
HINDZINC	422.60	(8.38)	3235225	30.16
COFORGE	6705.50	(6.68)	3282075	25.17
INOXWIND	155.38	(2.44)	5569575	21.88

01 Apr 2025-04 Apr 2025

SECTORAL GAINER



The **Media sector** managed to outperform Nifty50 with gains of 0.90%. Among the constituents, **ZEEL** (+6.51%) and **Tips Ind** (+3.03%) were the top performers, while **Saregama** (2.34%) and **SunTV** (2.20%) lagged.

SECTORAL LOSER



With a massive fall of 9.15%, the **IT sector** underperformed. All the components ended the week in red, with **Coforge (17.29%)** and **Persistent (14.89%)** being the major laggards, followed by **Mphasis (10.44%)** and **HCL Tech (10.31%)**. As shown in the chart, the sector has broken down from its long-term trendline support with a strong bearish candle, indicating a shift towards negative trend, although a bounce could be expected due to the oversold condition in the sector.

01 Apr 2025-04 Apr 2025

DISCLAIMERS AND DISCLOSURES-

Progressive Share Brokers Pvt. Ltd. and its affiliates are a full-service, brokerage and financing group. Progressive Share Brokers Pvt. Ltd. (PSBPL) along with its affiliates are participants in virtually all securities trading markets in India. PSBPL started its operation on the National Stock Exchange (NSE) in 1996. PSBPL is a corporate trading member of Bombay Stock Exchange Limited (BSE), National Stock Exchange of India Limited (NSE) for its stock broking services and is Depository Participant with Central Depository Services Limited (CDSL) and is a member of Association of Mutual Funds of India (AMFI) for distribution of financial products.

PSBPL is SEBI registered Research Analyst under SEBI (Research Analysts) Regulations, 2014 with SEBI Registration No. INH000000859/Research Analyst BSE Enlistment No. 5049. PSBPL hereby declares that it has not defaulted with any stock exchange nor its activities were suspended by any stock exchange with whom it is registered in last five years. PSBPL has not been debarred from doing business by any Stock Exchange / SEBI or any other authorities; nor has its certificate of registration been cancelled by SEBI at any point of time.

PSBPL offers research services to clients as well as prospects. The analyst for this report certifies that all of the views expressed in this report accurately reflect his or her personal views about the subject company or companies and its or their securities, and no part of his or her compensation was, is or will be, directly or indirectly related to specific recommendations or views expressed in this report.

Other disclosures by Progressive Share Brokers Pvt. Ltd. (Research Entity) and its Research Analyst under SEBI (Research Analyst) Regulations, 2014 with reference to the subject company (s) covered in this report-:

- · PSBPL or its associates financial interest in the subject company: NO
- · Research Analyst (s) or his/her relative's financial interest in the subject company: NO
- · PSBPL or its associates and Research Analyst or his/her relative's does not have any material conflict of interest in the subject company. The research Analyst or research entity (PSBPL) has not been engaged in market making activity for the subject company.
- · PSBPL or its associates actual/beneficial ownership of 1% or more securities of the subject company at the end of the month immediately preceding the date of publication of Research Report: NO
- · Research Analyst or his/her relatives have actual/beneficial ownership of 1% or more securities of the subject company at the end of the month immediately preceding the date of publication of Research Report: NO
- · PSBPL or its associates may have received any compensation including for brokerage services from the subject company in the past 12 months. PSBPL or its associates may have received compensation for products or services other than brokerage services from the subject company in the past 12 months. PSBPL or its associates have not received any compensation or other benefits from the Subject Company or third party in connection with the research report. Subject Company may have been client of PSBPL or its associates during twelve months preceding the date of distribution of the research report and PSBPL may have co-managed public offering of securities for the subject company in the past twelve months.
- · The research analyst has served as officer, director or employee of the subject company: NO
- · Registration granted by SEBI and certification from NISM is in no way guarantee performance of the intermediary or provide any assurance of returns to investors

PSBPL and/or its affiliates may seek investment banking or other business from the company or companies that are the subject of this material. Our sales people, traders, and other professionals may provide oral or written market commentary or trading strategies to our clients that reflect opinions that are contrary to the opinions expressed herein, and our proprietary trading and investing businesses (if any) may make investment decisions that may be inconsistent with the recommendations expressed herein. In reviewing these materials, you should be aware that any or all of the foregoing, among other things, may give rise to real or potential conflicts of interest including but not limited to those stated herein. Additionally, other important information regarding our relationships with the company or companies that are the subject of this material is provided herein. This report is not directed to, or intended for distribution to or use by, any person or entity who is a citizen or resident of or located in any locality, state, country or other jurisdiction where such distribution publication, availability or use would be contrary to law or regulation or which would subject PSBPL or its group companies to any registration or licensing requirement within such jurisdiction. If this document is sent or has reached any individual in such country, especially, USA, the same may be ignored. Unless otherwise stated, this message should not be construed as official confirmation of any transaction. None of the material, nor its content, nor any copy of it, may be altered in any way, transmitted to, copied or distributed to any other party, without the prior express written permission of PSBPL. All trademarks, service marks and logos used in this report are trademarks or registered trademarks of PSBPL or its Group Companies. The information contained herein is not intended for publication or distribution or circulation in any manner whatsoever and any unauthorized reading, dissemination, distribution or copying of this com

Terms & Conditions:

This report has been prepared by PSBPL and is meant for sole use by the recipient and not for circulation. The report and information contained herein is strictly confidential and may not be altered in any way, transmitted to, copied or distributed, in part or in whole, to any other person or to the media or reproduced in any form, without prior written consent of PSBPL. The report is based on the facts, figures and information that are considered true, correct, reliable and accurate. The information is obtained from publicly available media or other sources believed to be reliable. Such information has not been independently verified and no guaranty, representation of warranty, express or implied, is made as to its accuracy, completeness or correctness. All such information and opinions are subject to change without notice. The report is prepared solely for informational purpose and its at discretion of the clients to buy or sell or subscribe for securities or other financial instruments for the clients. Though disseminated to all the customers simultaneously, not all customers may receive this report at the same time. PSBPL will not treat recipients as customers by virtue of their receiving this report.

Registered Office Address:

Progressive Share Brokers Pvt. Ltd,
122-124, Laxmi Plaza, Laxmi Indl Estate,
New Link Rd, Andheri West,
Mumbai—400053, Maharashtra
www.progressiveshares.com | Contact No.:022-40777500.

Compliance Officer:

Ms. Neha Oza,

Email: compliance@progressiveshares.com,

Contact No.:022-40777500.

Grievance Officer:

Email: grievance cell@progressive shares.com

